

K-SYSTEM

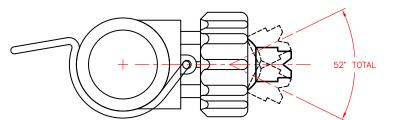
Complete Riser and Nozzle Systems

K-Ball[®] **Clip-On Spray Nozzles & Assemblies**



Assemblies - Angular Adjustment



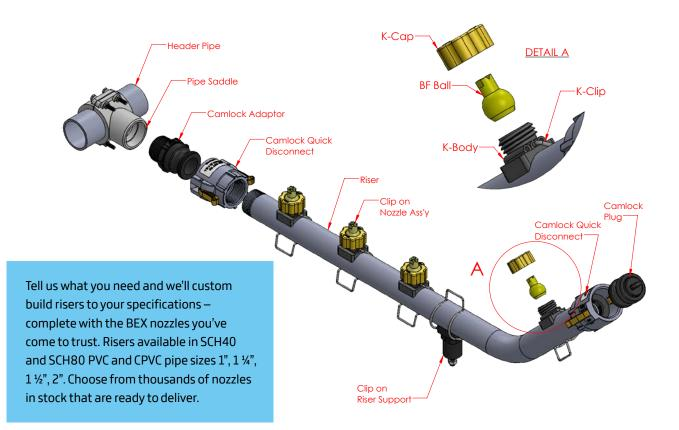


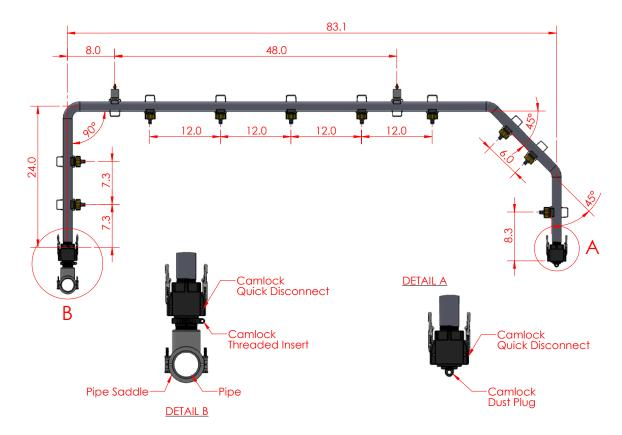
K-Ball® Body Colors and Part Numbers				
Pipe Sizes	1"	1-1/4"	1-1/2"	2"
Standard Body	1K (white)	1.2K (grey)	1.5K (black)	2K (tan)
Body with Fingers	1KF (green)	1.2KF (yellow)	1.5KF (red)	2KF (blue)
Spring Clip	1KCL	1.2KCL	1.5KCL	2KCL
O-Ring KOR	KOR	KOR	KOR	KOR
K-Ball Cap	КСАР	КСАР	КСАР	КСАР



www.BEX.com

K-System **Riser Assemblies**





www.BEX.com



Your Spraying & Mixing Partner

K-System **Riser Components**



How to Order K-SYSTEM Risers

- Draw up a plan of your riser, or have one of our sales reps assist you.
- As a minimum, we would need to know: 2
 - Length, pipe spec (eq. 1" sched 40 PVC), quantity, number and type of nozzles,
 - Number of bends, angle of bends, tees, caps, elbows, riser clamps, as well as any cam locks, saddles etc.
 - Risers are typically sized based on the largest part to wash.
- 3 Submit plan to BEX for an estimate.
- 4 A quote and a drawing will be supplied to you for your approval.
- 5 Submit a PO together with the approved drawing to BEX.
- 6 Your unique riser part number will be assigned.
- 7 Production begins.
- Risers are inspected and packaged. 8





www.BEX.com

K-System **Nozzle Components**



KZ Sub-assembly

Use our complete range of plastic Zip-Tips® in the K-Ball System with our KZBD. **ZF** Low flow rate flat fans < 1USGPM. **ZS** Full cone sprays. **ZSW** Full cone wide angle. **ZSQ** Full cone square.





Flat fan patterns which taper at the edges to permit overlapping of sprays.

Available In angles ranging from zero to 110 degrees, & flow rates from 1 to 15 USGPM at 40 psi.

Color coded by flow rate for easy identification.

BFL Balls



A wide, flat shaped spray with low impact. The spray is deflected 75 degrees down from the centerline of the nozzle.

Many different capacities available.

BPH Balls



A hollow cone pattern with low impact for phosphating applications.

3 different capacities available.



Expand your range of nozzle choices by using a threaded ball with any nozzle. Made of glass reinforced polypropylene, they are available in a variety of sizes ranging from 1/8 to ½ NPT or BSPT.

Shut-Off plug

Completely shut off the water flow through a clip-on opening.



Used instead of KOR when installing on pipe that has been drilled to 21/32.



Used to secure your riser to the wall of the washer.



www.BEX.com



Concerned about water consumption?

Water is wasted in many applications, in many ways:

- Poor connections.
- Wrong size/type nozzle for job,
- Worn out or damaged nozzles,
- Bad nozzle to pump match,
- Excessive overspray.

How can BEX help? Introducing **NOZZLE SYSTEM AUDITS**

BEX can perform a system audit, to identify areas where improvements to nozzles, nozzle selection, piping, connections etc., will reduce wasted water, saving you money.

We will come to your wash station, to inspect your piping and nozzles to ensure the setup is optimal for your operation. We will provide you with a detailed report, including suggestions on where improvements can be made.

BEX, Inc.

836 Phoenix Dr Ann Arbor, MI 48108 USA T734-389-0464 F 734-389-0470 sales@bex.com

BEX Engineering Ltd.

5115 Timberlea Blvd Mississauga, ON Canada, L4W 2S3 T 905-238-8920 F 905-238-8955 info@bex.com

BEX, GmbH

Siemensring 44N D-47877 Willich Deutschland **T** 49 2154/88 70 06 F 49 2154/88 70 09 deutschland@bex.com



www.BEX.com

www.BEX.co